

# PUBLIC LIBRARIES DATA DIGEST 2016

The 2014 Digital Inclusion Survey reports, "In an age in which books continue to exist alongside digital devices, libraries excel at blending the old with the new. When it comes to education and learning, summer reading programs for children programs." South Dakota had almost 90% parone-third of all libraries support GED preparations, basic literacy development, STEAM (science, technology, engineering, art and math) events, and afterschool programs." This national report confidently asserts that in the coming decades, "communities can expect their local public library to continue building on their adaptive strengths: blending the physical and the digital, ... and enabling people to harness technology for Education, Employment, Entrepreneurship, individual Empowerment and community Engagement—also known as the 'E's of *Libraries* \*\*. " (http://www.ala.org/advocacy/pp/e)

Welcome to our 2016 Public Libraries Data Digest! Now in its ninth year, our goal is to highlight some of the strengths and challenges within our South Dakota public libraries. We are 112 strong. The Data Digest reflects the aggregated statistics from data which we collect annually from our 112 reporting public libraries including their branches. Individual public library data is forwarded to the IMLS, Institute of Museum and Library Services in Washington D.C. National statistics can be located at the following site: http://bit.ly/imls-pls.

Individuals may obtain a more detailed report of your local public library's annual statistics by contacting the State Library or requesting a digital or print copy from your local library. Our hope is that local library boards will use lead all categories, with 95% of libraries offering this South Dakota snapshot of library services as a means to communicate to their governing ticipation in the summer of 2016. "More than bodies and to the communities they serve. Use the Data Digest to compare with other local service assessments while creating new goals and building toward a stronger, more deeply informed and engaged citizenry. We welcome your questions and comments. And do 'check us out' on our website: http://library.sd.gov.

> Daria Bossman, State Librarian, Director of the Office of State Library, Department of Education



## sdsl staff

welcome 10,127 visitors

answer 1,036 questions

circulate 15,810 items

support 1,403 wifi users

# EVERY DAY SD

host 758 attendees at 38 programs

provide 1,515 hours on library computers



of South Dakotans of South Dakotans are served by a public library. have a library card.

112 **Central** libraries **Branch** libraries





Nearly 600 people work in South Dakota's public libraries.

More than 1,000 people volunteered their time to SD public libraries.

Volunteers served on the library board and advisory boards, fundraising events, helped with library programs and day-to-day operations.

The Bear Ate Your Sandwich on Community Public Library

ALA-MLS non MLS librarians librarians 4% staff paid by other sources paid FTE staff 50% other library staff FTE ALA-MLS



# library staff

## PER CAPITA STATISTICS

National/Regional Comparisons

Registered Users

people visited
Mt. Rushmore in 2015

Library Visits

Per capita

per capita

number of

librarians

SD	MN	NE	ND	WY	USA	
.5	.8	.7	.4	.7	.6	Ī
5.1	4.5	5.4	3.4	6.3	4.6	

IMLS Public Libraries Survey FY 2014

All of the life-changingly awesome words and pictures and ideas inside your library are useless without just one word outside your library: Open.

> -Mo Willems http://libraryquotes.org

Per capita stats FY 2015\*

items are checked out

computers per 5k pop.

items in collection

public libraries in 2015

library visits

\*Per capita population is based on unduplicated population of legal service areas.

#### Local government operating income \$26 million

83% city/town

14% county

2% school district

1% tribal, college, other contracts

In 2015 South Dakota communities spent an average of \$33 per resident on their public libraries.





An average of \$4.37 was spent per resident on new materials purchases.

SD public libraries operating expenditures

**67**% staff

20% other

13% collections

When we build a public library, we don't have to pay to get in, but when we build a stadium, we have to pay the owner every time we go to a game.

> -Minnesota Governor Jesse Ventura http://www.ilovelibraries.org

> > \$33.20

\$31.96

\$4.26

#### National/Regional Comparisons

Total Operating

**Total Operating** 

Expenditures Collection

Expenditures

Per capita

Revenue

SD	MN	N

\$38.14

\$4.43

\$38.98 \$36.18

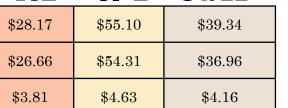
\$33.96

\$4.88








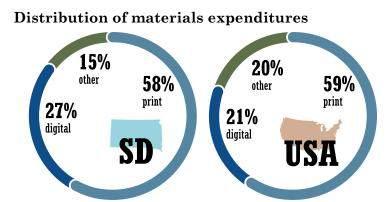


IMLS Public Libraries Survey FY 2014

# expenditures

### WHAT'S AT THE LIBRARY



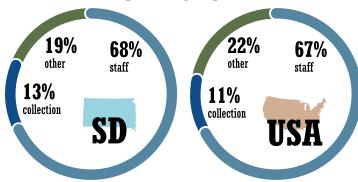


IMLS Public Libraries Survey FY 2014

#### Learning is the most basic currency of the knowledge economy.

-President Barack Obama http://www.ala.org/alsc/issuesadv/kidscampaign/kidsquotes

#### Distribution of operating expenditures



IMLS Public Libraries Survey FY 2014



#### Circulation by media type

63% books

11% ebooks & downloadables

2% magazines & other print

South Dakotans checked out nearly 6 million items from public libraries.

Children's books make up 35% of total circulation.





IMLS Public Libraries Survey FY 2014

## circulation

Through SD public libraries all residents have access to a large collection of online newspapers & magazines, research ebooks & databases, genealogy tools, and other learning resources supported by the State Library through IMLS federal funds.

Computers/

5k pop.

offer internet training

nearly ALL SD public libraries provide internet access and public computers

visitors used public library computers half-million hours in 2015

visitors used public library WiFi half-million times in 2015

South Dakota ranks #9 in public access computers per capita.

National/Regional

7.3

5.2

6.4

7.4

4.7

South Dakota public libraries build communities by providing access to vital digital resources. \*

INTERNET ACCESS

66% online health resources

e-Government services

41% employment resources

\*2014 Digital Inclusion Survey http://digitalinclusion.umd.edu

Comparisons Per capita Public Computer 1.9 1.0 1.4 .9 1.6 1.1 Use Public Access

9.5



Library programs had an average of 20 attendees.

13,732 people were helped through one-to-one services such as test proctoring, homebound delivery, and homework help sessions.

SD Library program attendees

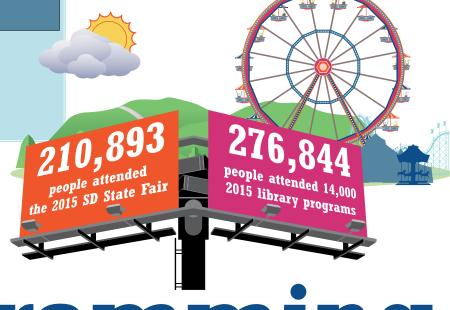
84% children

10% adults

6% young adults

Anyone who thinks this world is without magic hasn't been to a library.

-Amy Dominy http://libraryquotes.org



# programming

## YEAR-ROUND READING

We need libraries to flourish so kids and adults have a safe haven to escape the world and explore the world all at the same time.

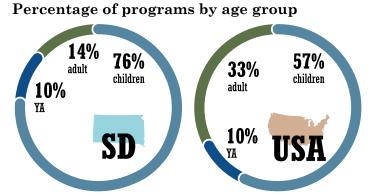
> -Michael J. Bowler http://libraryquotes.org

92%
libraries hosted
summer reading programs

46%
libraries hosted book clubs
for adults & teens







IMLS Public Libraries Survey FY 2014

National/Regional Comparisons

Per capita











Total Program Attendance/ 1k pop. 361 258 469 279 643 332

IMLS Public Libraries Survey FY 2014



# 600 SD residents volunteer their time as public library trustees

Being a library trustee is more than attending meetings!

Library trustees have an important role in guiding the mission and policies of public libraries. They are local citizens who are involved in the community and know the library's offerings, services and staff. Trustees are enthusiastic advocates who network with community organizations and leaders.

The State Library provides a wealth of information and resources through its South Dakota Library Trustee Wiki at sdstatelibrary.wikispaces.com.

Other educational opportunities can be found on the State Library website, in the Cornerstone newsletters and through public libraries listserv messages.

If you're going to run the ship, you have to know how the ship runs.

-Mikal Lewis, Hill City SDLA Trustee of the Year

## trustees

Mikal Lewis, SDLA Trustee of the Year

Upper left: Newell Public Library staff and trustees hosted State Library presentation, "Find the Money; Get the Grant"



Newly accredited libraries were honored in front of lawmakers, library colleagues and community members at the Capitol Rotunda during the South Dakota Library Association Library Legislative Day.

Accredited libraries demonstrate that they meet important benchmarks for providing high quality library services to their communities. Libraries are evaluated in the following areas as outlined in South Dakota Public Library Standards: governance, administration, access, collections and resources, funding, staffing, technology and public relations.

28% SD public libraries are accredited

8 libraries earned 2016 accreditation

From top to bottom: Watertown Regional Library; Hill City Library; Potter County Library; Scotland Community Library

#### **ACCREDITATIONS**







# LIBRARY TRAINING STETUTE ANY TIME ON TIME

LOCATING INFORMATION IN A NEW ERA

Library Training Institute 2016 students at Dakota State University

When I attended Library Institute I started the week with colleagues and at the end of the week I left with lifelong friends.

-Former Student



#### 26 librarians attended Library Institute 2016

Students from across the state attended classes in collection development, weeding, reference services, and more at Dakota State University in Madison this summer. Public Library Institute, coordinated by the State Library, is a four-year continuing education program for public librarians, support staff, and trustees of public libraries.

Institute is a voluntary program for public librarians who do not hold a degree in library studies. Students stay on campus for a week in the summer. Those who attend all four years will study the areas of administration, governance, collection development, reference, young adult and children's services.



State Librarian, Daria Bossman, with 2016 graduates: Kara Vehar, Scotland; Raven Christman, Lemmon; Stephanie Lorenz, Huron; Renae Lehman. Pierre: Lillie Bucholz. Sherwood



State Librarian, Daria Bossman, with 2016 Certification Recipients

#### **CERTIFICATIONS**

# In 2016, 25 library directors & staff awarded certification

Voluntary certification recognizes library directors and staff for upgrading their knowledge and skills through continuing education. Certificates for applicants were awarded at the SDLA conference in Watertown. An educated library staff provides better library services to the community.

Never stop learning because life never stops teaching.

-Unknown

#### More about public library statistics

Librarians, trustees and community leaders can use the data collected from the Public Libraries Survey to make informed decisions and to show the value that libraries add to their communities. Data for individual South Dakota public libraries can be accessed on the State Library's statistics webpage at library.sd.gov.

For advice and assistance in using SD library statistics to support your library, contact the South Dakota State Library.

#### Public libraries are the heart and soul of any community.

-Mary McNear



Thank you for supporting your local public library!

The information contained in this digest reflects the activity of 112 main libraries, 31 branch libraries, and 4 bookmobiles providing service in South Dakota.

State data comprises information collected and submitted via the 2016 Public Libraries Survey for public libraries' fiscal year completed December 31, 2015.



